



"Vial of Life" Rotary Club of Owasso

The Vial of Life Kit Helps First Responders Perform Better At The Scene



"The Vial of Life Kit Speaks for Residents When They Can't Speak for Themselves"

MEDICAL EMERGENCY

Imagine a person is home alone. Suddenly, the person has a medical emergency and calls 911, or a call is made for a health and welfare check. The first responders arrive, and the resident is unconscious.

Virginia S. Williams September 21, 1935 – February 17, 2017



*Mother of Lindsey L. Williams; President, Rotary Club of Owasso



FIRST RESPONDERS

First responders' first aid goals include preserving life, preventing injury from worsening, aiding recovery, relieving pain, and protecting the unconscious. The main objective is to save lives.

The Vial of Life Kit is identified at the front door, or the most commonly used garage door, allowing first responders to perform better on the scene.

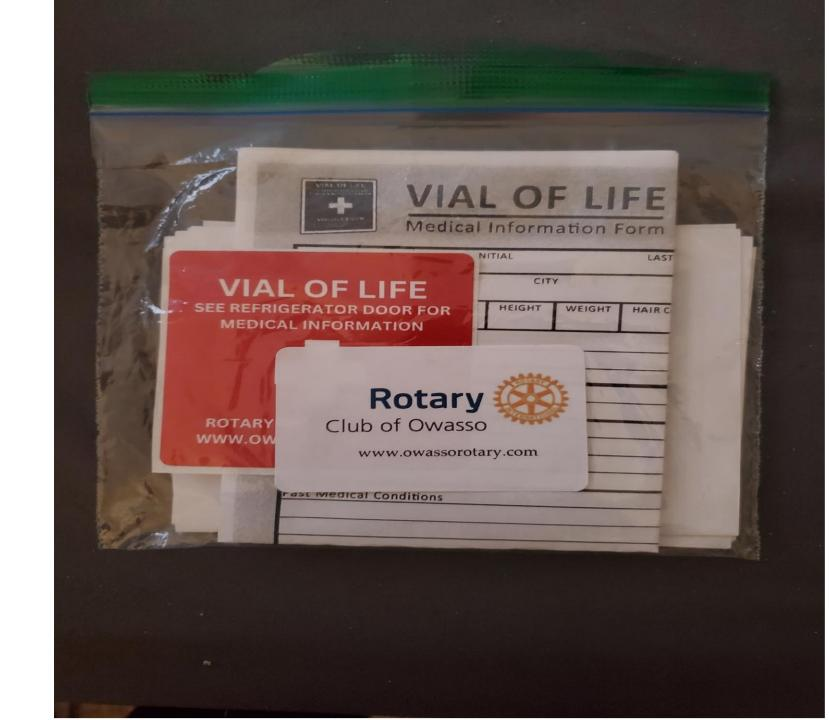
Vial of Life kit

*Free to everyone

The free vial of life kit includes:

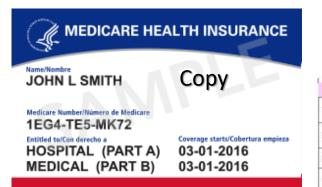
- 1. Plastic sandwich baggie
- 2. 2-3 stickers
- 3. Blank medical information form

Note: Resident must place copies of additional insurance and medical history inside the bag to assist first responders





COPIES ONLY



Here are some examples of additional information to include in the free Vial of Life Kit.
"Use copies only". No SSN!

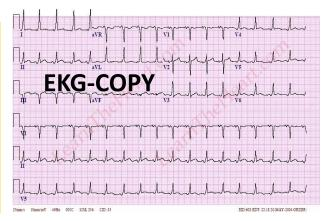
Do not include a copy of any document bearing a social security number!







COPIES ONLY




COPIES ONLY









Step 1

Complete the Medical Information Form in full. It is important to answer each question.

Refrain from including your social security number.

FIRST NAME STREET	Medical Information Form				DATE COMPLETED:		
	INITIAL			LAST NAME	PETS IN HOME:		
			Y	STATE	ZIP	TELEPHONE	
DOB	MALE/FEMALE	HEIGHT	WEIGHT	HAIR COLOR	EYE COLOR	BLOOD TYPE	RELIGION
List Hearing D	ifficulties					DENTURES UPPER LOWER	UNABLE TO SPEAK
List Vision Difficulties						AGE (IF NOT ENGLISH)	
dentifying Ma	arks						
Surrent Medi	cal Conditions						
Past Medical	Conditions						
Durrent Medic	cations: Dosage	& Freque	ncy				
Durrent Medi	cations: Dosage	& Freque	ncy				
Durrent Medi	cations: Dosage	& Freque	ncy				
Durrent Medi	cations: Dosage	& Freque	ency				
		& Freque	ncy				
Durrent Medi		& Freque	ency				
Allergies to M	edications		ency				
Allergies to M			ency				
Allergies to M Doctor's Nam	edications e & Phone Numl		ency				
Allergies to M	edications e & Phone Numl		ency				
Allergies to M Doctor's Nam Last Hospitali	ledications e & Phone Numl zation	ber		(m. 1)			
Allergies to M Doctor's Nam Last Hospitali	edications e & Phone Numl	ber		(tc)			
Allergies to M Doctor's Nam Last Hospitali	ledications e & Phone Numl zation	ber		Etc)			
Allergies to M Doctor's Nam Last Hospitali	ledications e & Phone Numl zation	ber		Etc)			
Allergies to M Doctor's Nam Last Hospitali Special Instru	e & Phone Numl zation ctions (Such as a	ber		ēte]			
Allergies to M Doctor's Nam Last Hospitali	e & Phone Numl zation ctions (Such as a	ber		ëte)			
Allergies to M Doctor's Nam Last Hospitali Special Instru	ledications e & Phone Numl zation ctions (Such as a	ber Health Di	rectives, E				
Allergies to M Doctor's Nam Last Hospitali Special Instru	ledications e & Phone Numl zation ctions (Such as a	ber Health Di	rectives, E		hone Number	, S. Relationship	
Allergies to M Doctor's Nam Last Hospitali Special Instru	ledications e & Phone Numl zation ctions (Such as a	ber Health Di	rectives, E		none Number	, & Relationship	
Allergies to M Doctor's Nam Last Hospitali Special Instru	ledications e & Phone Numl zation ctions (Such as a	ber Health Di	rectives, E		hone Number	, & Relationship	

Step 2

Place the completed Medical Information Form and additional medical information inside the baggie.

Tape the baggie to the refrigerator door using one of the stickers.



Step 3

Place the second sticker in the kit on the front door or the most commonly used door, such as the garage door.



The Vial of Life Kit Process

- **Step 1**: **Complete** the medical information form.
- **Step 2**: Place **copies** of insurance cards, EKG, D-N-R (signed Oklahoma form), list of medications..etc, including the completed medical information form, inside the plastic baggie. Use one of the stickers to tape the baggie to the refrigerator door. (See slide #6)
- **Step 3**: The second **sticker** in the kit can be placed on the front door or the most commonly used door, such as the garage door.



The transition from a medical emergency from home to urgent care







The Vial of Life kits can be instrumental in expediting treatment at urgent care facilities.



Our Vision for the Future

Initial Launch/Phase 1

VIAL OF LIFE

SEE REFRIGERATOR DOOR FOR MEDICAL INFORMATION

ROTARY CLUB OF OWASSO WWW.OWASSOROTARY.COM

Rotary and OFD

VIAL OF LIFE

SEE REFRIGERATOR FOR MEDICAL INFORMATION



ROTARY CLUB OF OWASSO WWW.OWASSOROTARY.COM

Phase 2 (Later date)

VIAL OF LIFE

SEE GLOVE BOX FOR MEDICAL INFORMATION



ROTARY CLUB OF OWASSO WWW.OWASSOROTARY.COM

VIAL OF LIFE DONATIONS HELP SUSTAIN THE PROJECT

Donate at owassorotary.com (bottom of the page)

- The average cost per free kit is \$.98
- The Owasso Rotary Foundation is a 501(c)(3) Non-Profit

Get involved!

*Volunteer with us!

Local options to pick up the free Vial of Life Kits

Volunteers:

- Volunteers are needed to assist with creating the free kits.
- Delivery to pick-up points.
- Presenters who can present the program to future partners.
- Formal volunteer time sheets provided for employers, etc
- Volunteers send contact information to <u>owassorotary@gmail.com</u>.

Pick-Up Points (Examples)

- Owasso Public Library
- Owasso Community Resources
- Owasso Community Center
- Owasso Drug
- > Jeffery L Stumpff, Edward Jones
- Owasso Fire Department
- Future Partners TBD

FUTURE PARTNERS

Local organizations that work closely with residents who are in need of the Vial of Life.

- Printing companies
- Drug Stores & Pharmacies
- Senior Facilities & Nursing Homes
- > First Responders
- Owasso Chamber of Commerce
- Assisted Living Facilities
- City Hall
- Owasso & Collinsville Police Department
- Collinsville Chamber of Commerce
- Veterans Affairs/Eagle Ops
- > Financial Institutions
- Home Health Care

ESTIMATED COSTS & DONORS

- ➤ Plastic Bags-free: Donated by Sam's Wholesale (Owasso, OK)/
- ➤ Medical Forms (to date): (1). Donated by Office Depot (Owasso, OK). 500 copies per order. Estimated \$250/per 500. (2). Donated by Mail This Copy That (Owasso, OK) 500 Copies per order. (3). Owasso Library: 500-600 copies are estimated at \$.10/each. Note: local companies that donate printing can digitally add their name/address to the form.
- ➤ Red Stickers: Present investment (Estimate): \$1037.11/5000 stickers/Est \$.04 Each/Per thousand (we are presently working on updated costs). Costs will increase when we add the Owasso Fire Department.
- ➤ White Stickers: Present investment: \$89.29 (presently compiling updated costs per sheet). Ordered from Amazon. More updates to come.
- Additional Information Sheets: Library printing costs \$10 each at \$100/per thousand. Local printers may charge an estimated \$.18 per copy. Costs may go down with a larger volume.





VIAL OF LIFERotary Club of Owasso

Contact:

Lindsey L. Williams, President

Rotary Club of Owasso

Cell: 918-902-5103

Website: owassorotary.com
Email: lindseylwi@gmail.com

LinkedIn Profile: https://www.linkedin.com/in/lindseylwilliamsjr/